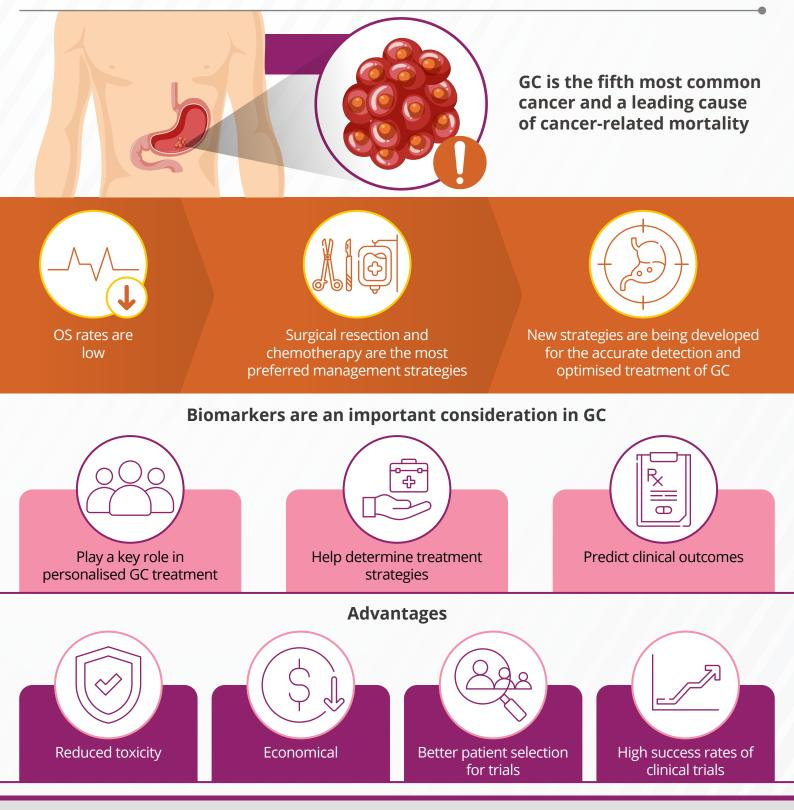
# WILEY

## The Evolving Therapeutic Landscape of Gastric Cancer

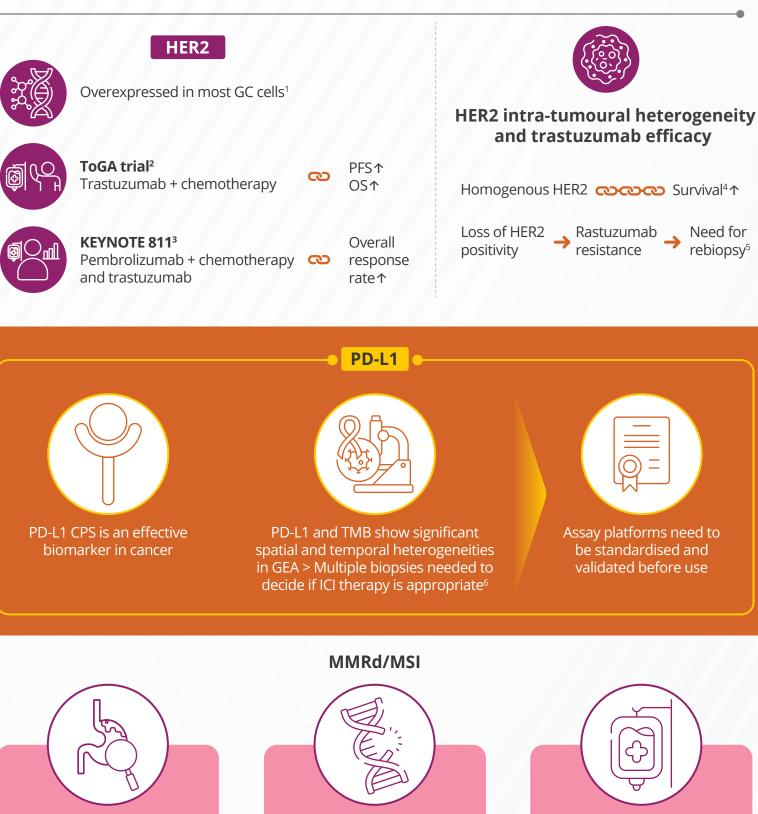
**Clinically Useful Pathology Biomarkers** 

## Biomarkers in gastric cancer (GC)<sup>1</sup>



Visit https://gastric-cancer.knowledgehub.wiley.com/ for more information

## **Established biomarkers in GC**



Prognostic and predictive biomarkers in GCs<sup>7</sup>

Abbreviations CPS – combined positive score | GEA – gastroesophageal adenocarcinoma | HER2 – human epidermal growth factor receptor 2 ICI – immune checkpoint inhibitor | MMRd – mismatch repair deficiency | MSI – microsatellite instability

MSI is a marker for MMRd

that indicates a

hypermutable state<sup>7</sup>

MSI and PD-L1 are robust

markers for predicting

chemotherapy benefit in

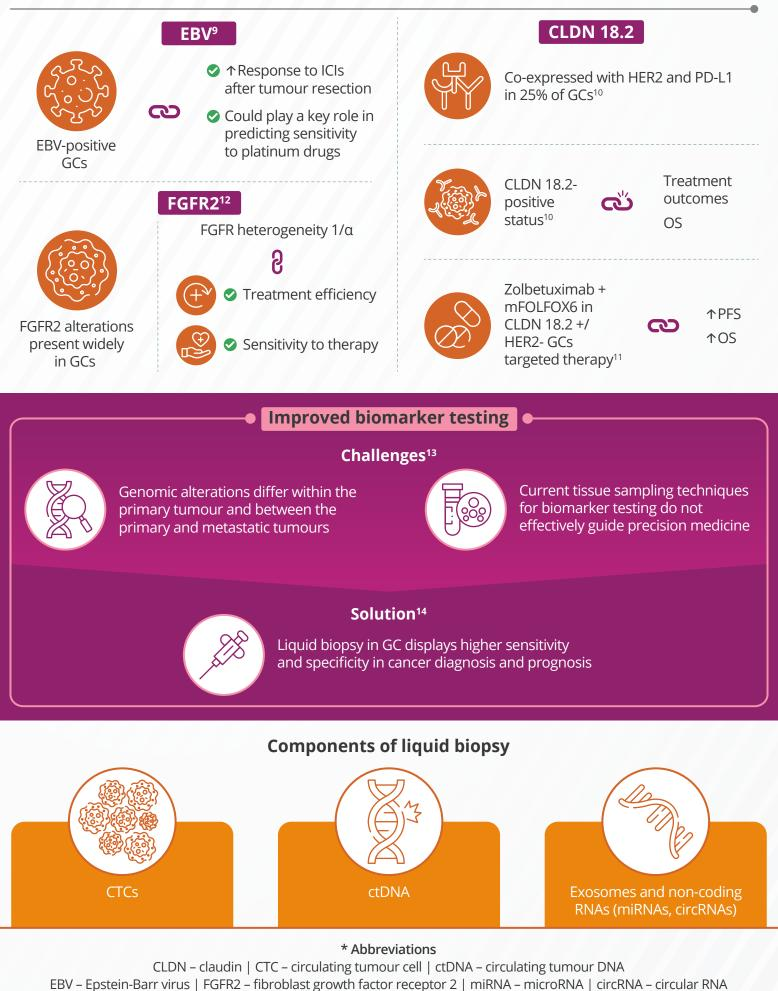
resectable GCs7,8

OS – overall survival | PD-L1 – programmed cell death ligand 1 | PFS – progression free survival

TMB – tumour mutation burden

#### Visit https://gastric-cancer.knowledgehub.wiley.com/ for more information

## **Emerging biomarkers for GC**



Visit <u>https://gastric-cancer.knowledgehub.wiley.com/</u> for more information

### ctDNA in advanced GC to counteract heterogeneity<sup>15</sup>



Identifies FGFR2 amplification which may be missed during tissue testing



Minimally invasive

~

May assess concurrent genomic alterations to guide treatments



Future trials that will provide more validation and evidence are underway

## Understanding the pathogenesis of GCs and their correlations with available biomarkers will enable the development of new treatment strategies with improved patient outcomes

#### References

- 1. Sato, Y., Okamoto, K., Kawano, Y., Kasai, A., Kawaguchi, T., Sagawa, T., ... & Takayama, T. (2023). Novel biomarkers of gastric cancer: Current research and future perspectives. *Journal of Clinical Medicine*, 12(14), 4646.
- Bang, Y. J., Van Cutsem, É., Feyereislova, A., Chung, H. C., Shen, L., Sawaki, ... & Kang, Y. K. (2010). Trastuzumab in combination with chemotherapy versus chemotherapy alone for treatment of HER2-positive advanced gastric or gastro-oesophageal junction cancer (ToGA): A phase 3, open-label, randomised controlled trial. *The Lancet, 376*(9742), 687–697.
- 3. Janjigian, Y. Y., Kawazoe, A., Yañez, P., Li, N., Lonardi, S., Kolesnik, O., ... & Chung, H. C. (2021). The KEYNOTE-811 trial of dual PD-1 and HER2 blockade in HER2-positive gastric cancer. *Nature, 600*(7890), 727–730.
- 4. Yagi, S., Wakatsuki, T., Yamamoto, N., Chìn, K., Takahari, D., Ogura, M., ... & Horiuchi, Y. (2018). Clinical significance of intratumoral HER2 heterogeneity on trastuzumab efficacy using endoscopic biopsy specimens in patients with advanced HER2 positive gastric cancer. *Gastric Cancer*, *22*(3), 518–525.
- 5. Pietrantonio, F., Caporale, M., Morano, F., Scartozzi, M., Gloghini, A., De Vita, F., ... & Di Bartolomeo, M. (2016). HER2 loss in HER2-positive gastric or gastroesophageal cancer after trastuzumab therapy: Implication for further clinical research. *International Journal of Cancer, 139*(12), 2859–2864.
- Zhou, K. I., Peterson, B. E., Serritella, A., Thomas, J., Reizine, N., Moya, S., ... & Catenacci, D. V. (2020). Spatial and temporal heterogeneity of PD-L1 expression and tumor mutational burden in gastroesophageal adenocarcinoma at baseline diagnosis and after chemotherapy. *Clinical Cancer Research, 26*(24), 6453–6463.
- 7. Choi, Y. Y., Kim, H., Shin, S., Kim, H. Y., Lee, J., Yang, H. K., ... & Cheong, J. (2019). Microsatellite instability and programmed cell death-ligand 1 expression in stage II/III gastric cancer. *Annals of Surgery*, 270(2), 309–316.
- Pietrantonio, F., Miceli, R., Raimondi, A., Kim, Y. W., Kang, W. K., Langley, R. E., ... & Smyth, E. (2019). Individual patient data meta-analysis of the value of microsatellite instability as a biomarker in gastric cancer. *Journal of Clinical Oncology*, 37(35), 3392–3400.
- 9. Corallo, S., Fucà, G., Morano, F., Salati, M., Spallanzani, A., Gloghini, A., ... & Di Bartolomeo, M. (2020). Clinical behavior and treatment response of Epstein-Barr Virus-Positive metastatic gastric cancer: Implications for the development of future trials. *Oncologist, 25*(9), 780–786.
- 10. Kubota, Y., Kawazoe, A., Mishima, S., Nakamura, Y., Kotani, D., Kuboki, Y., ... & Shitara, K. (2023). Comprehensive clinical and molecular characterization of claudin 18.2 expression in advanced gastric or gastroesophageal junction cancer. *ESMO Open*, *8*(1), 100762.
- Shitara, K., Lordick, F., Bang, Y., Enzinger, P. C., Ilson, D. H., Shah, M. A., ... & Ajani, J. A. (2023). Zolbetuximab + mFOLFOX6 as first-line (1L) treatment for patients (pts) with claudin-18.2+ (CLDN18.2+) / HER2– locally advanced (LA) unresectable or metastatic gastric or gastroesophageal junction (mG/GEJ) adenocarcinoma: Primary results from phase 3 SPOTLIGHT study. *Journal of Clinical Oncology*, *41*(4\_suppl), LBA292.
- 12. Klempner, S. J., Madison, R., Pujara, V., Ross, J. S., Miller, V. A., Ali, S. M., ... & Chao, J. (2019). FGFR2-altered gastroesophageal adenocarcinomas are an uncommon clinicopathologic entity with a distinct genomic landscape. *Oncologist*, *24*(11), 1462–1468.
- 13. Pectasides, E., Stachler, M. D., Derks, S., Liu, Y., Maron, S. B., Islam, M., ... & Catenacci, D. V. (2018). Genomic heterogeneity as a barrier to precision medicine in gastroesophageal adenocarcinoma. *Cancer Discovery*, 8(1), 37–48.
- 14. Zhang, Z., Wu, H., Chong, W., Shang, L., Jing, C., & Li, L. (2022). Liquid biopsy in gastric cancer: Predictive and prognostic biomarkers. *Cell Death and Disease*, *13*(10), 903.
- 15. Jogo, T., Nakamura, Y., Shitara, K., Bando, H., Yasui, H., Esaki, T., ... & Yoshino, T. (2021). Circulating tumor DNA analysis detects FGFR2 amplification and concurrent genomic alterations associated with FGFR inhibitor efficacy in advanced gastric cancer. *Clinical Cancer Research*, *27*(20), 5619–5627.



